# ACU>RITE.

## Spot Check Temperature & Humidity Sensor

model 06012RM



## **Package Contents**

- 1. Temperature & Humidity Sensor
- 2. Mounting bracket
- 3. Mounting hardware
- 4. Zip ties
- 5. Instruction Manual

This product requires an AcuRite Monitor (sold separately) to be operational.

**Questions?** Contact Customer Support at (877) 221-1252 or visit www.**AcuRite**.com.

## SAVE THIS MANUAL FOR FUTURE REFERENCE.




Congratulations on your new AcuRite product. To ensure the best possible product performance, please read this manual in its entirety and retain it for future reference.

### **Features & Benefits**









- 1. Temperature and Humidity Sensor
- 2. 5-ft (1.5m) cord Connects Wired Sensor to Monitor
- 3. Mounting Bracket

#### 4. Mounting Hardware

ltem	Qty	Diameter	Length
Screws	2	#6	3/4″
Anchors	2	#6	3/4″
Suction Cup	os 2	1	3/8″

#### 5. Zip Ties

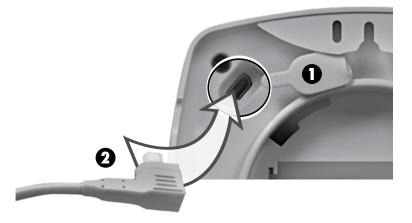
For sensor installation (optional)

## **Sensor Installation**

The Wired Sensor requires a Monitor (sold separately) to be operational, and may also be used with a compatible digitial display (optional; sold separately).

#### **Connect Wired Sensor to Monitor**

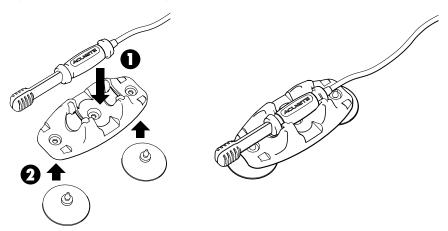
- 1. Remove rubber plug from back of Monitor.
- 2. Plug Wired Sensor into Monitor.



The Wired Sensor may be used with the mounting bracket (included), if needed, in certain installation environments.

#### **Connect Wired Sensor to Mounting Bracket**

- 1. Insert Wired Sensor into the mounting bracket until it snaps into place.
- 2. Optional: Insert suction cups into the holes on the mounting bracket.



## **Suggested Uses**

The AcuRite Spot Check Temperature & Humidity Sensor is designed for a wide range of applications and offers a variety of easy placement options. Below are some potential uses for your AcuRite Spot Check Temperature & Humidity Sensor with suggested placement.

Spot Check Temperature & Humidity Sensor	Suggested Uses
Spot Check Temperature & Humidity Sensor Model 06012RM	<ul> <li>Monitor indoor and outdoor conditions</li> <li>Evaluate heating and cooling coverage in your home; check for drafts</li> <li>Track conditions in hard to reach places (attic, basement, crawl space, etc.)</li> <li>Pet areas (reptiles or other exotic pets)</li> <li>Monitor conditions in nursery or child's room</li> <li>Ensure proper conditions for investments (wine cellar, cigar humidor, musical instruments, etc.)</li> </ul>

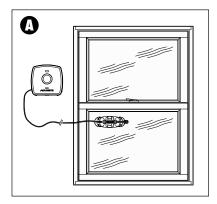
## **Placement Options**

## **Monitor Indoor and Outdoor Conditions**

Track both indoor and outdoor temperature and humidity levels.

#### **Suggested Placement**

Mount the Monitor indoors to track indoor conditions. To track outdoor conditions, position the Wired Sensor outside of a window or door, choosing the mounting method (screws/anchors, zip ties or suction cups) that best suits the available mounting location. See Figure (A).



## Measure Household Heating and Cooling Coverage

Fine tune your heating and cooling systems to ensure efficient distribution of hot or cool air around the home by placing multiple Monitors and Wired Sensors strategically throughout your house.

#### **Suggested Placement**

Place the Wired Sensors in a way to achieve maximum coverage; on different floors, at opposite ends of the house, etc. (This will require the use of multiple Room Monitors and Wired Sensors.) See Figure (B).

## **Monitor Conditions in Hard-to-Reach Places**

Identifying abnormal temperatures or humidity levels can help prevent property damage. For example, high temperatures and humidity can facilitate the growth of mold or corrosion of metals. Low humidity levels and rapid changes in temperature can damage expensive investments.

#### **Suggested Placement**

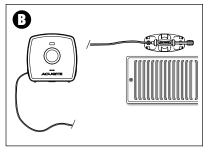
Mount the Wired Sensor using the included mounting bracket and hardware, choosing the mounting method (screws/anchors, zip ties or suction cups) that best suits the available mounting point. The sensor can also fit in a <sup>1</sup>/<sub>2</sub> inch diameter hole to monitor any space. See Figure (C).

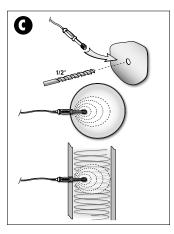
## **Monitor Pet Tanks**

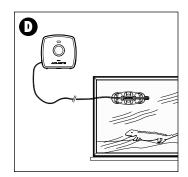
Reptiles and other exotic pets are sensitive to changes in temperature and humidity conditions. Easily monitor tanks and cages to ensure the proper conditions are maintained.

#### **Suggested Placement**

Mount the Wired Sensor to a tank using the included mounting bracket. Suction cups easily affix to glass tanks. See Figure (D).





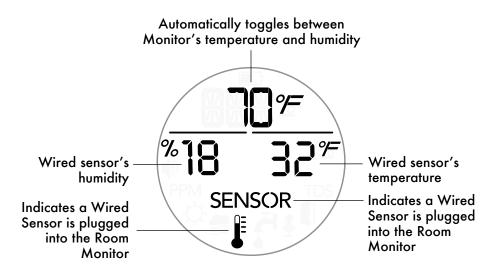


## **Using the Sensor**

The Wired Sensor requires either the Room Monitor or the Outdoor Temperature and Humidity Monitor to be operational. Compatible digital displays are available for both Monitors.

The Outdoor Monitor requires a companion unit (ex. digital display).

The **Room Monitor** features a built-in digital display. When using a Wired Sensor with the Room Monitor, the Monitor's temperature and humidity readings move to the top of the display. The display automatically toggles between the Monitor's temperature and humidity data, and the Wired Sensor's readings appear in the middle of the display (pictured below).



## **Specifications**

CORD	5-ft (1.5m) length; Water-resistant	
TEMPERATURE RANGE	-40°F to 158°F; -40°C to 70°C	
HUMIDITY RANGE	1% to 99% RH	
DATA REPORTING	18 second updates	

If your AcuRite product does not operate properly,

visit www.AcuRite.com or call (877) 221-1252 for assistance.

For more information, visit our Knowledge Base at http://www/AcuRite.com/kbase

## **Customer Support**

AcuRite customer support is committed to providing you with best-inclass service. **For assistance**, please have the model number of this product available and contact us in any of the following ways:



info@chaney-inst.com

## 24/7 support at www.AcuRite.com

- Installation Videos
- Register your Product
   Support User Forum
- Instruction Manuals
- Replacement Parts
- Submit Feedback & Ideas

## IMPORTANT

## PRODUCT REGISTRATION

Register online to receive 1 year warranty protection www.**AcuRite**.com PRODUCT MUST BE REGISTERED TO RECEIVE WARRANTY SERVICE

SUPPORT

#### Support Forum

Archived Products

#### Register a Product

## **Limited One Year Warranty**

At AcuRite, we proudly uphold our commitment to quality technology. Chaney Instrument Co. warrants that all products it manufactures to be of good material and workmanship, and to be free of defects when properly installed and operated for a period of one year from the date of purchase.

We recommend that you visit us at www.AcuRite.com for the fastest way to register your product. However, product registration does not eliminate the need to retain your original proof of purchase in order to obtain warranty benefits.

Chaney Instrument Co. warrants that all products it manufactures to be of good material and workmanship, and to be free of defects when properly installed and operated for a period of one year from the date of purchase. Remedy for breach of this warranty is limited to repair or replacement of the defective item(s). Any product which, under normal use and service, is proven to breach the warranty contained herein within ONE YEAR from date of sale will, upon examination by Chaney, and at its sole option, be repaired or replaced by Chaney. Transportation costs and charges for returned goods shall be paid for by the purchaser. Chaney hereby disclaims all responsibility for such transportation costs and charges. This warranty will not be breached, and Chaney will give no credit for products it manufactures which have received normal wear and tear, been damaged (including by acts of nature), tampered, abused, improperly installed, damaged in shipping, or repaired or altered by others than authorized representatives of Chaney.

The above-described warranty is expressly in lieu of all other warranties, express or implied, and all other warranties are hereby expressly disclaimed, including without limitation the implied warranty of merchantability and the implied warranty of fitness for a particular purpose. Chaney expressly disclaims all liability for special, consequential or incidental damages, whether arising in tort or by contract from any breach of this warranty. Some states do not allow the exclusion or limitation of incidental or consequential damages, so the above limitation or exclusion may not apply to you. Chaney further disclaims all liability from personal injury relating to its products to the extent permitted by law. By acceptance of any of Chaney's products, the purchaser assumes all liability for the consequences arising from their use or misuse. No person, firm or corporation is authorized to assume for Chaney any other liability in connection with the sale of its products. Furthermore, no person, firm or corporation is authorized to modify or waive the terms of this paragraph, and the preceding paragraph, unless done in writing and signed by a duly authorized agent of Chaney. This warranty gives you specific legal rights, and you may also have other rights which vary from state to state.

For in-warranty claims: Chaney Instrument Co. 965 Wells St., Lake Geneva, WI 53147

# ACU>RITE



Weather

**Stations** 



Temperature & Humidity



Weather Alert Radio



Kitchen

Thermometers & Timers



Clocks

## It's More than Accurate, it's ACU RITE.

AcuRite offers an extensive assortment of precision instruments, designed to provide you with information you can depend on to Plan your day with confidence<sup>TM</sup>.

## www.**AcuRite**.com

©Chaney Instrument Co. All rights reserved. AcuRite is a registered trademark of the Chaney Instrument Co., Lake Geneva, WI 53147. All other trademarks and copyrights are the property of their respective owners. AcuRite uses patented technology. Visit www.AcuRite.com/patents for details.